

Warewashing Large pre-wash zone for green&clean multi-rinse Rack Type with Energy Saving Device, ZERO LIME

| ITEM # | |
|---------|--|
| MODEL # | |
| NAME # | |
| SIS # | |
| AIA # | |



535037 (NLPWEEW)

Large pre-wash zone for green&clean Multi Rinse Rack Type Dishwasher with Energy Saving Device, ZERO LIME Device, WRAS/ Watermark approval

Main Features

- Manual process of pre-wash spraying replaced by automatic prewash module before the main wash section
- Pre-wash section uses cold water so food remains are not "baked" onto the plates in order to have better pre-wash performance.
- Large counter balanced inspection door allows unrestricted all-round access to the internal area.
 Door is insulated with injected foam. This adds strength as well as reduces noise and heat loss.
- IP25 protection against water jets, solid objects and small animals (larger than 6 mm).
- Built-in drain valve in the tanks allows automatic dump and fill to refresh the water in the tank without any interruption of the washing process.
- Automatic drain, clean and sanitize cycles featured as standard. The internal chamber, including the internal door is completely cleaned or sanitized avoiding bacteria proliferation for maximum hygiene and reducing manual work/time for operator.
- The feeding direction can be either left to right or right to left as it's reversible on site.
- Adjustable feet for full access underneath the machine for cleaning.
- Deep drawn pressed tank with fully rounded corners, sloped towards the drain to prevent dirt build-up, provides fast drainage in just a few minutes. With no welding points the pressed tank offers a guaranteed water tight solution.

Construction

 All main components made in heavy duty anticorrosive 304 type stainless steel: internal chamber, external, front and side panels, pre-wash arms and rack transportation system.

Sustainability

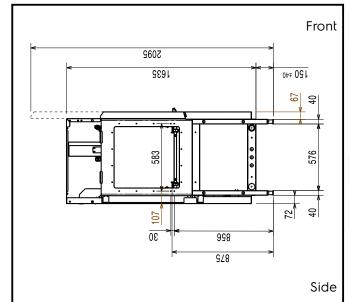


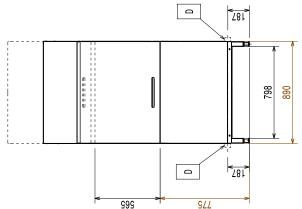
- Auto-start/stop ensures that the zone runs only when a rack is passing through it. This reduces both water, energy consumption and noise.
- Multi-stage advanced filtering system removes soil from the pre-wash water providing cleaner water thus ensuring better washing performance.
- The unit is built on modularity concept to easily connect with multi-rinse rack type dishwasher without any modification including power, inlet water, drain water, detergent and rinse aid connections.
- The unit must be connected with Electrolux Professional green&clean multi-rinse rack type dishwasher with Energy Saving Device and ZERO LIME device.
- Automatic Descaling Cycle ensures total scale removal from the hydraulic circuit and the prewash chamber allowing ultimate performances and lower energy consumption thanks to highly efficient heating elements.

Optional Accessories

APPROVAL:







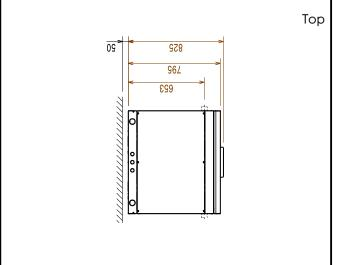
CWI = Cold Water Inlet

D = Drain

EI = Electrical inlet (power)
EO = Electrical Outlet
EQ = Equipotential screw
ES = Electrical signal IN/OU

ES = Electrical signal IN/OUT HWI = Hot water inlet

HWI = Hot water in U = USB port WI = Water inlet



Electric

Supply voltage:

535037 (NLPWEEW) 380-415 V/3N ph/50 Hz

Default Installed Power: 15.5 kW

Pre-wash tank heating

elements: 14 kW

Pre-wash tank heating elements are activated only

during sanitation cycle.

Pre-wash pump size: 1.5 kW

Water:

Pre-wash tank size:

Key Information:

Pre-wash temperature: 10 - 40 °C External dimensions, Width: 890 mm External dimensions, Depth: 825 mm

For transportation purpose only, the depth can be reduced to 795mm by removing the door handle.

External dimensions, Height: 1785 mm Height with door open: 2095 mm 530 mm Charging hole size (width): Charging hole size (height): 490 mm Net weight: 163 kg Shipping weight: 168 kg 2030 mm Shipping height: 1030 mm Shipping width: 910 mm Shipping depth: 1.9 m³ Shipping volume:

Reference norm used to measure the noise:

IEC60335-2-58 annex AA.

Sustainability

Noise level: <62 dBA

